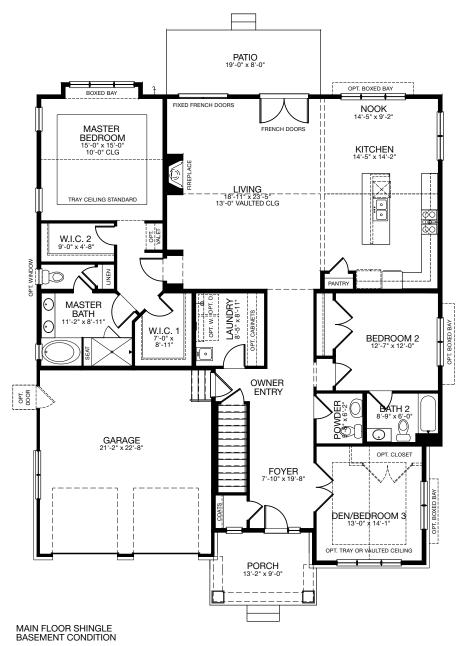


Hampton Ranch Shingle



Hampton Ranch Shingle Main Floor



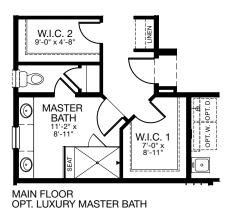


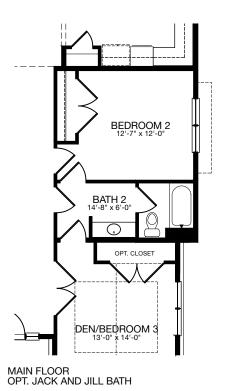


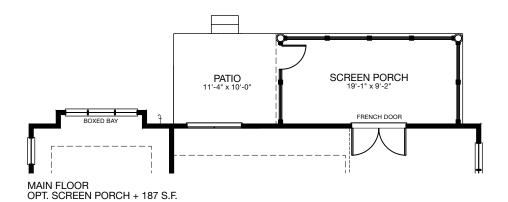
Main Floor 2318
Basement 2150
Garage 498

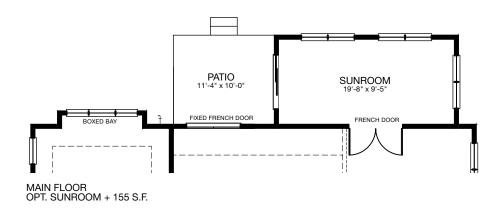
Plan, materials, prices and specifications are based on availability and subject to change without notice. Architectural, structural and other revisions may be made as are deemed necessary by the developer, builder, architect or as may be required by law. Images used for illustrative purposes only. ALL DIMENSIONS ARE APPROXIMATE. NOTE: Window placement determined by elevation style. Floor plans depict standard elevation only. Window well locations subject to change.

Hampton Ranch Shingle Main Floor Options









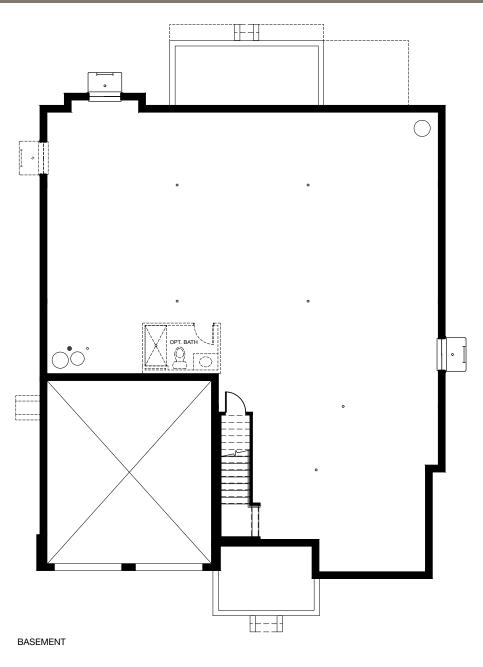


Main Floor 2318

Basement 2150

Garage 498

Hampton Ranch Shingle Basement



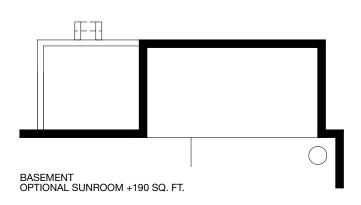


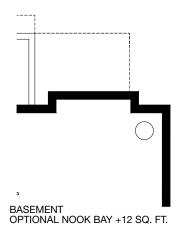
Main Floor 2318

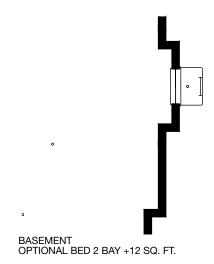
Basement 2150

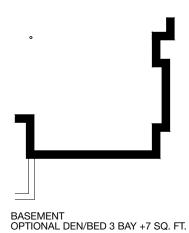
Garage 498

Hampton Ranch Shingle Basement Options











Main Floor 2318

Basement 2150

Garage 498

ANETS WOODS

Hampton Ranch Shingle

